Yarnspirations spark your inspiration!

BERNAT KNIT LOVEY | KNIT



MATERIALS

Bernat® Baby Blanket Tiny™ (3.5 oz/100 g; 316 yds/288 m)

Main Color (MC) Polar Bear (14003) 1 ball Contrast A Sunflower (14007) 1 ball

Set of 4 U.S. 3 (3.25 mm) double-pointed knitting needles. Size U.S. 6 (4 mm) knitting needles **or size needed to obtain gauge.** Stitch marker. 2 yds [1.8 m] each of Bernat® Baby Blanket Tiny™ in Tea Rose (14005) and Clear Sky (14009) for face embroidery. Stuffing.

ABBREVIATIONS:

Alt = Alternate

Approx = Approximate(ly)

K = Knit

K2tog = Knit next 2 stitches

together

Kfb = Increase 1 stitch by knitting into front and back of next stitch

Rem = Remain(ing)

Rnd(s) = Round(s)

RS = Right side

Ssk = Slip next 2 stitches knitwise one at a time. Pass them back onto left-hand needle, then knit through back loops together.

Tog = Together **Yo** = Yarn over

KNIT | SKILL LEVEL: EASY

MEASUREMENT

Approx 12" [30.5 cm] square.

GAUGE

18 sts and 24 rows = 4" [10 cm] in stocking st on larger needles.

INSTRUCTIONS

Head

With set of 4 needles and A, cast on 6 sts. Divide evenly over 3 needles. Join in rnd, placing marker on first st.

1st and alt rnds: Knit.

2nd rnd: *Kfb. Rep from * around.

12 sts.

4th rnd: *Kfb. K1. Rep from *

around. 18 sts.

6th rnd: *Kfb. K2. Rep from *

around. 24 sts.

8th rnd: *Kfb. K3. Rep from * around. 30 sts.

10th rnd: *Kfb. K4. Rep from * around. 36 sts.

12th rnd: *Kfb. K5. Rep from *

around. 42 sts.

Knit even in rnds until work measures approx 2½" [6 cm].

Ear Shaping

1st rnd: K8. ssk. K1. K2tog. K16.

K2tog. K1. ssk. K8. 38 sts.

2nd rnd: Knit.

3rd rnd: K7. ssk. K1. K2tog. K14.

K2tog. K1. ssk. K7. 34 sts.

4th rnd: Knit.

BRK0202-002360M KNIT LOVEY | KNIT 1 of 2

Yarnspirations spark your inspiration!

BERNAT KNIT LOVEY | KNIT

Divide sts onto 2 needles (17 sts each needle). Stuff lightly. Graft sts tog. Using backstitch, embroider nose, mouth, and eyes as illustrated.

Body (Blanket)

With larger pair of needles and MC, cast on 8 sts.

Knit 4 rows (garter st).

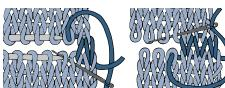
Next row: K4. yo. Knit to end of row.

Rep last row until there are 72 sts (work measures approx 12" [30.5 cm]).

Next row: K3. K2tog. yo. K2tog. Knit to end of row.

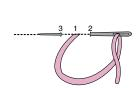
Repeat last row until 8 sts rem. Knit 4 rows (garter st). Cast off. Sew base of Head to center of Body.



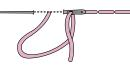


Grafting Diagram









Backstitch Diagram

BRK0202-002360M KNIT LOVEY | KNIT 2 of 2